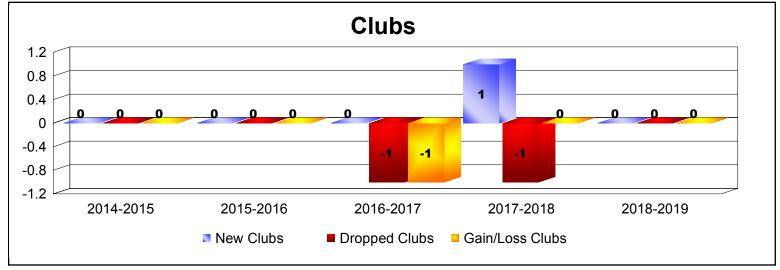
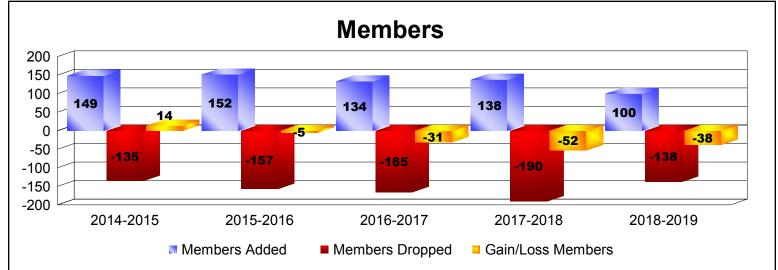
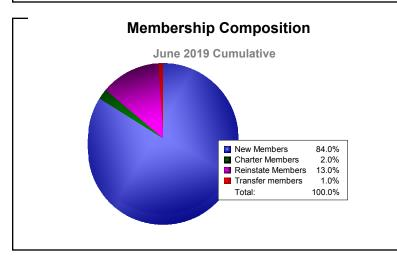
District 11 A2

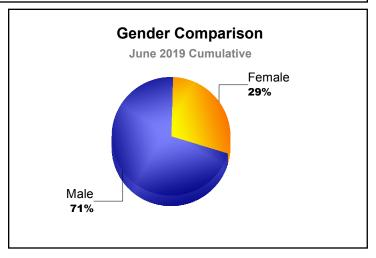
As of June 2019 Cumulative

Year	New Clubs	Dropped Clubs	Gain/ Loss Clubs	New Members	Charter Members	Reinstate Members	Transfer Members	Total Member Added	Total Members Dropped	Gain/ Loss Members
2014-2015	0	0	0	131	5	7	6	149	-135	14
2015-2016	0	0	0	138	1	10	3	152	-157	-5
2016-2017	0	-1	-1	113	0	9	12	134	-165	-31
2017-2018	1	-1	0	84	26	10	18	138	-190	-52
2018-2019	0	0	0	84	2	13	1	100	-138	-38
Average	0	0	0	110	7	10	8	135	-157	-22









MBR0065 Page 1 of 1 10/3/2019 3:06:49PM